

Features

- Halogen Free. "Green" Device (Note 1)
- Low Current Leakage And Low Cost
- Lead Free Finish/RoHS Compliant (Note2) ("P"Suffix Designates Compliant. See Ordering Information)
- Epoxy Meets UL 94 V-0 Flammability Rating
- Moisture Sensitivity Level 1

1 Amp Silicon Rectifier 50 - 1000 Volts

Maximum Ratings

• Operating Junction Temperature Range: -55°C to +150°C

• Storage Temperature Range: -55°C to +150°C

Maximum Thermal Resistance: 15°C/W Junction to Lead
 Maximum Thermal Resistance: 85°C/W Junction to Ambient

MCC Part Number	Device Marking	Maximum Recurrent Peak Reverse Voltage	Maximum RMS Voltage	Maximum DC Blocking Voltage
GS1AE	GS1A	50V	35V	50V
GS1BE	GS1B	100V	70V	100V
GS1DE	GS1D	200V	140V	200V
GS1GE	GS1G	400V	280V	400V
GS1JE	GS1J	600V	420V	600V
GS1KE	GS1K	800V	560V	800V
GS1ME	GS1M	1000V	700V	1000V

Electrical Characteristics @ 25°C Unless Otherwise Specified

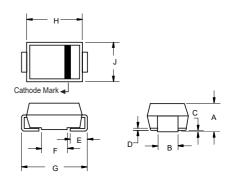
Average Forward Current	I _{F(AV)}	1.0A	T _A = 75°C	
Peak Forward Surge Current	I _{FSM}	30A	8.3ms, Half Sine	
Maximum Instantaneous Forward Voltage	V _F	1.1V	I _{FM} = 1.0A;T _J = 25°C *	
Maximum DC Reverse Current At Rated DC Blocking Voltage	I _R	5μΑ 50μΑ	$T_J = 25^{\circ}C$ $T_J = 125^{\circ}C$	
Typical Junction Capacitance	C _J	15pF	Measured at 1.0MHz, V _R =4.0V	
Typical Reverse Recovery Time	t _{rr}	2.0µs	I _F =0.5A, I _R =1.0A,Irr=0.25A	
Rating For Fusing	l ² t	3.735A ² s		

*Pulse Test: Pulse Width 300 μ sec, Duty Cycle 2%

Note:

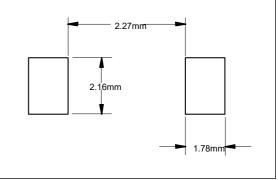
- Halogen free "Green" products are defined as those which contain <900ppm bromine,
 <900ppm chlorine (<1500ppm total Br + Cl) and <1000ppm antimony compounds.
- 2. High Temperature Solder Exemption Applied, See EU Directive Annex 7a.

SMA (DO-214AC)



DIMENSIONS					
DIM	INCHES		MM		NOTE
	MIN	MAX	MIN	MAX	NOTE
Α	0.075	0.096	1.90	2.44	
В	0.050	0.064	1.27	1.63	
С	0.002	0.008	0.051	0.203	
D		0.020		0.51	
E	0.030	0.060	0.76	1.52	
F	0.065	0.091	1.65	2.32	
G	0.189	0.220	4.80	5.59	
Н	0.157	0.187	4.00	4.75	
J	0.090	0.115	2.25	2.92	

SUGGESTED SOLDER PAD LAYOUT





Curve Characteristics

Fig. 1 - Typical Instantaneous Forward Characteristics

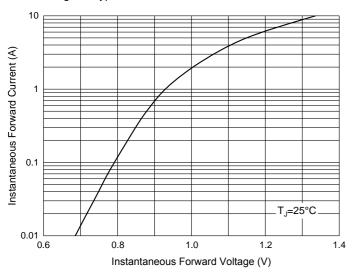


Fig. 3 - Forward Current Derating Curve

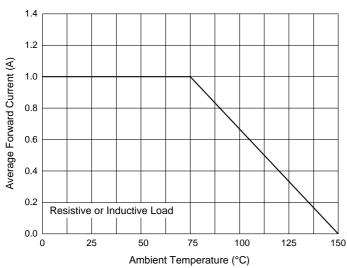


Fig. 2 - Typical Reverse Leakage Characteristics

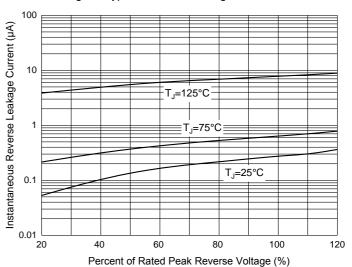
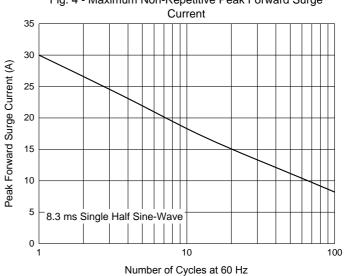


Fig. 4 - Maximum Non-Repetitive Peak Forward Surge





Ordering Information

Device	Packing	
Part Number-TP	Tape&Reel:6Kpcs/Reel	

IMPORTANT NOTICE

Micro Commercial Components Corp. reserves the right to make changes without further notice to any product herein to make corrections, modifications, enhancements, improvements, or other changes. **Micro Commercial Components Corp**. does not assume any liability arising out of the application or use of any product described herein; neither does it convey any license under its patent rights, nor the rights of others. The user of products in such applications shall assume all risks of such use and will agree to hold **Micro Commercial Components Corp**, and all the companies whose products are represented on our website, harmless against all damages. **Micro Commercial Components Corp**, products are sold subject to the general terms and conditions of commercial sale, as published at

https://www.mccsemi.com/Home/TermsAndConditions.

LIFE SUPPORT

MCC's products are not authorized for use as critical components in life support devices or systems without the express written approval of Micro Commercial Components Corporation.

CUSTOMER AWARENESS

Counterfeiting of semiconductor parts is a growing problem in the industry. Micro Commercial Components (MCC) is taking strong measures to protect ourselves and our customers from the proliferation of counterfeit parts. MCC strongly encourages customers to purchase MCC parts either directly from MCC or from Authorized MCC Distributors who are listed by country on our web page cited below. Products customers buy either from MCC directly or from Authorized MCC Distributors are genuine parts, have full traceability, meet MCC's quality standards for handling and storage. MCC will not provide any warranty coverage or other assistance for parts bought from Unauthorized Sources. MCC is committed to combat this global problem and encourage our customers to do their part in stopping this practice by buying direct or from authorized distributors.

Rev.3-3-12012020 3/3 MCCSEMI.COM